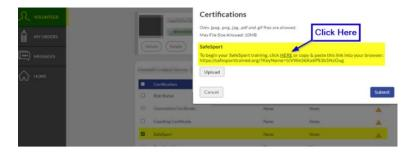
SafeSport Training Access and Information

You DO NOT need to upload your certificate. The system will update approximately 45 minutes after completion.

Register for Safesport from SportsConnect

- 1. Login to your Sports Connect account where you registered as a volunteer.
- 2. Click Volunteer on the left-hand side of the screen
- 3. Check SafeSport box
- 4. Click Renew and Update A screen will pop up; 'click **HERE'** or copy and paste the URL into your browser to begin training



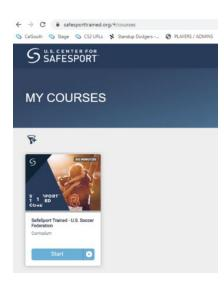
Access SafeSport from the U.S. Center for SafeSport

Click the link to access the sign up page

Enter the information as follows:

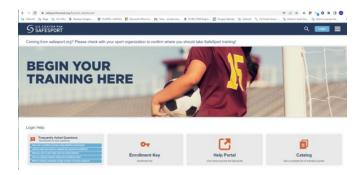
- First Name, Middle Name, and Last Name: Full legal name
- Email Address associated with volunteer in AYSO
- Organization Member ID: N/A
- "N/A" for Organization Member ID,
- Name of Sport or Community Organization: AYSO
- Date of Birth: Format mm/dd/yyyy
- Enrollment Key: tsVWe36Xa6PS3b5NzOug (May need to click the Enrollment Key button to access)

Select the course: SafeSport Trained – U.S. Soccer Federation



Access SafeSport from Browser Navigation to SafeSport

If you navigate directly to SafeSport you will need to enter the Enrollment Key to be directed to the FREE US Soccer version that will automatically update your volunteer profile in the Association Platform which will flow back to both registration systems. From this screen, click Enrollment Key





The enrollment key is tsVWe36Xa6PS3b5NzOug

If you navigate directly to the Center for Safesport without entering the Enrollment Key, your completion will not be transmitted to the Association Platform and your course may not be free. To correct this you will need to call or email Safesport to have your account affiliated with US Soccer.